


How to ride with UTA On Demand.

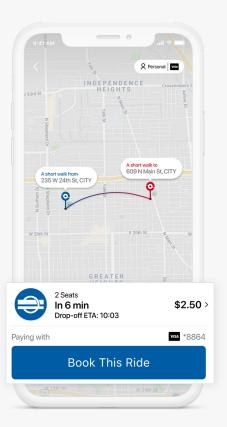
Follow these easy steps and you'll be on your way in no time.

1. Create an account.



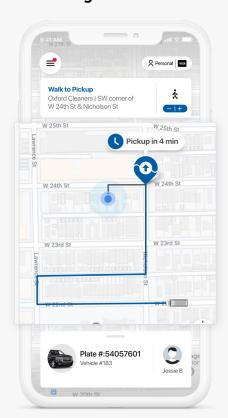
Download the **UTA On Demand app** from the **App Store** or **Google Play** store and follow the simple signup steps.

2. Book a ride.



Enter your pickup and dropoff addresses and choose the ride that works best for you. Then tap **Book This Ride**.

3. Meet your driver.



Follow your driver's progress in real-time, so you know exactly when to head outside.



Download the **UTA On Demand app** or call **385-217-8191** to get started.





